
Standard Lines: Jazz Standard Bebop Bass Lines Bass Tab Edition Constructing

Jazz bass lines are an essential part of any jazz ensemble. They provide the rhythmic foundation and harmonic support for the rest of the band. Bebop bass lines are a particularly important part of the jazz tradition, and they are often used in a variety of musical contexts. This article will provide a comprehensive overview of bebop bass lines, including their construction, common patterns, and how to practice them.



Standard Lines - Jazz standard & Bebop bass lines - Bass Tab Edition (Constructing Walking Jazz Bass

Lines Book 3) by Steven Mooney

★ ★ ★ ★ 4.5 out of 5
Language : English

Language : English
File size : 15049 KB
Text-to-Speech : Enabled
Screen Reader : Supported
Enhanced typesetting : Enabled
Print length : 210 pages
Lending : Enabled



What is Bebop?

Bebop is a style of jazz music that emerged in the 1940s. It is characterized by its fast tempo, complex harmonies, and improvisational solos. Bebop bass lines are typically walking bass lines, which means that they move constantly throughout the duration of the song. They often incorporate a variety of techniques, such as syncopation, chromaticism, and arpeggios.

Constructing Bebop Bass Lines

There are a few basic principles that can be used to construct bebop bass lines. First, it is important to start with a strong root note. The root note is the fundamental note of the chord that is being played. Once you have a strong root note, you can start to add other notes to the line. These notes can be either diatonic (notes that belong to the key of the song) or chromatic (notes that do not belong to the key of the song).

When adding notes to a bebop bass line, it is important to consider the rhythm of the line. The rhythm of the line should be consistent and it should not interfere with the other instruments in the band. It is also important to vary the rhythm of the line throughout the song. This will help to keep the line interesting and it will prevent it from becoming monotonous.

In addition to the root note and the rhythm, there are a few other factors that can be used to add interest to a bebop bass line. These factors include:

- Syncopation: Syncopation is the placement of accents on unexpected beats. Syncopation can add a sense of swing to a bass line and it can make it more interesting to listen to.
- Chromaticism: Chromaticism is the use of notes that do not belong to the key of the song. Chromaticism can add a sense of tension and excitement to a bass line and it can help to create a more complex sound.
- Arpeggios: Arpeggios are chords that are played one note at a time.
 Arpeggios can be used to add a sense of movement to a bass line and they can help to create a more interesting sound.

Common Bebop Bass Lines Patterns

There are a few common bebop bass lines patterns that can be used to create a variety of different bass lines. These patterns include:


- The walking bass line: The walking bass line is the most basic type of bebop bass line. It is characterized by its constant movement and its use of root notes and arpeggios.
- The ii-V-I progression: The ii-V-I progression is a common chord progression in jazz. It can be used to create a variety of different bass lines, including walking bass lines and more complex lines.
- The blues scale: The blues scale is a pentatonic scale that is often used in jazz. It can be used to create a variety of different bass lines, including walking bass lines and more complex lines.

Practicing Bebop Bass Lines

The best way to learn how to play bebop bass lines is to practice regularly. There are a few different ways to practice bebop bass lines:

- Practice with a metronome: Practicing with a metronome will help you to develop a consistent rhythm. It will also help you to learn how to play in time with other musicians.
- Practice with backing tracks: Practicing with backing tracks will help you
 to learn how to play bebop bass lines in a real-world setting. It will also help
 you to learn how to interact with other musicians.
- Practice with other musicians: Practicing with other musicians is the best way to learn how to play bebop bass lines in a band setting. It will help you to learn how to communicate with other musicians and it will help you to develop your improvisational skills.

Bebop bass lines are an essential part of any jazz ensemble. They provide the rhythmic foundation and harmonic support for the rest of the band. By understanding the construction of bebop bass lines and by practicing regularly, you can learn how to play these lines in a variety of musical contexts.



Standard Lines - Jazz standard & Bebop bass lines - Bass Tab Edition (Constructing Walking Jazz Bass

Lines Book 3) by Steven Mooney

★★★★ 4.5 out of 5

Language : English

File size : 15049 KB

Text-to-Speech : Enabled


Screen Reader : Supported

Enhanced typesetting: Enabled

Print length : 210 pages


Lending : Enabled





Health Care Global Viewpoints: Samantha Whiskey

Samantha Whiskey is a global health advocate and expert. She has worked in over 50 countries, providing health care to underserved populations. In this article, she shares...



Teacher Educators' Reflections on Culturally Relevant Teaching in Contemporary Classrooms: A Comprehensive Exploration

In today's increasingly diverse classrooms, culturally relevant teaching has become essential to ensuring that all students feel valued, respected,...